

Annual Report 2022/2023

Investment Company under Luxembourg Law (SICAV)

R.C.S. Luxembourg N° B 115 356

Annual report and audited financial statements as of 31 January 2023

UBS (Lux) Investment SICAV UBS (Lux) Investment SICAV – China A Opportunity (USD)



Annual report and audited financial statements as of 31 January 2023

Table of contents	Page		ISIN
Management and Administration Features of the Company Audit report	2 3 9		
UBS (Lux) Investment SICAV UBS (Lux) Investment SICAV – China A Opportunity (USD)	12 14	F-acc I-A1-acc (EUR) I-A1-acc (EUR) I-A3-acc I-A2-acc I-B-acc I-X-acc K-1-acc K-B-acc K-B-acc C-B-acc	LU2109608054 LU1676119669 LU2084492813 LU2262945384 LU1675058645 LU0272096370 LU2310058545 LU2081629771 LU2340118715 LU2087456898 LU0971614614 LU1830910938
Notes to the Financial Statements Appendix 1 – Global Exposure (unaudited) Appendix 2 – Securities Financing Transaction	19 25		
Regulation (SFTR) (unaudited) Appendix 3 – Remuneration disclosure (unaudited) Appendix 4 – Sustainable Finance Disclosure	26 27		
Regulation (Regulation (EU) 2019/2088) (unaudited)	29		

Sales restrictions

Shares of this Company may not be offered, sold or distributed within the United States of America.

Management and Administration

Registered Office

33A, avenue John F. Kennedy L-1855 Luxembourg

Board of Directors

Robert Süttinger, Chairman Managing Director, UBS Asset Management Switzerland AG, Zurich, Switzerland

Thomas Rose, Member (until 31 March 2022) Managing Director, UBS Asset Management Switzerland AG, Zurich, Switzerland

Francesca Guagnini, Member Managing Director, UBS Asset Management (UK) Ltd. London, Great Britain

Raphael Schmidt-Richter, Member Executive Director, UBS Asset Management (Deutschland) GmbH Frankfurt am Main, Germany

Josée Lynda Denis, Member Independent Director Luxembourg

Ioana Naum, Member (since 1 April 2022) Executive Director UBS Asset Management Switzerland AG Zurich, Switzerland

Management Company and Domiciliation agent

UBS Fund Management (Luxembourg) S.A. 33A, avenue John F. Kennedy L-1855 Luxembourg R.C.S. Luxembourg N° B 154 210

Portfolio Manager

UBS (Lux) Investment SICAV – China A Opportunity (USD) UBS Asset Management (Singapore) Ltd Singapore

Custodian Bank, Main Paying Agent and Sales Agency

UBS Europe SE, Luxembourg Branch 33A, avenue John F. Kennedy L-1855 Luxembourg

Distributor

UBS Asset Management Switzerland AG, Zurich

Administrative agent

Northern Trust Global Services SE 10, rue du Château d'Eau L-3364 Leudelange

Auditor of the Company

PricewaterhouseCoopers, Société coopérative 2, rue Gerhard Mercator, B.P. 1443, L-1014 Luxembourg

Sale in Switzerland

Representative
UBS Fund Management (Switzerland) AG
P.O. Box
Aeschenvorstadt 1
CH-4002 Basel

Paying agent

UBS Switzerland AG, Bahnhofstrasse 45 CH-8001 Zurich and its offices in Switzerland

The sales prospectus, the PRIIPs KID (Packaged Retail and Insurance-based Investment Products Key Information Document), management regulations, annual and semi-annual reports as well as the portfolio movements of the investment fund mentioned in this publication are available free of charge from UBS Switzerland AG, Postfach, CH-8001 Zurich and from UBS Fund Management (Switzerland) AG, P.O. Box, CH-4002 Basel.

Sale in Austria, in Belgium, in Chile, in Finland, in France, in Germany, in Greece, in Italy, in Liechtenstein, in Norway, in the Netherlands, in Singapore*, in South Korea, in Spain, in Sweden and in the United Kingdom

Shares of this fund may be sold in these countries.

* Restricted foreign scheme

The sales prospectus, the PRIIPs KID (Packaged Retail and Insurance-based Investment Products Key Information Document), management regulations, annual and semi-annual reports as well as the portfolio movements of the investment fund mentioned in this publication are available free of charge at the sales agencies and at the registered office of the Management Company.

UBS (Lux) Investment SICAV Annual report and audited financial statements as of 31 January 2023

Features of the Company

UBS (Lux) Investment SICAV (hereinafter called the "Company") offers investors various subfunds ("umbrella structure") which invest in accordance with the investment policy described in the sales prospectus. The specific details on each subfund are defined in the sales prospectus, which will be updated on the launch of each new subfund.

The Company was incorporated on 30 March 2006 as an open-ended undertaking for collective investment ("UCI") in the legal form of a "Société d'Investissement à Capital Variable" (SICAV) pursuant to Part II of the Luxembourg law of 17 December 2010 relating to undertakings for collective investment, as amended ("Law of 2010"). The Company is entered under N° B 115 356 in the Luxembourg Business Register.

UBS Fund Management (Luxembourg) S.A., R.C.S. Luxembourg B 154.210 (the "Management Company") was appointed by the Company with effect 16 May 2011.

The Management Company was incorporated in Luxembourg on 1 July 2010 in the legal form of a public limited company (*Société Anonyme*) for an unlimited duration. Its registered office is located at 33A avenue John F. Kennedy, L-1855 Luxembourg.

The Company was converted from a UCI subject to Part II of the Law of 2010 into a UCITS subject to Part I of the Law of the Law of 2010 with effect as of 15 October 2020. The minutes of the extraordinary general meeting of the Shareholders deciding such conversion have been published in the "Recueil Electronique des Sociétés et Associations". The Company is authorised under Part I of the Law of 2010.

The Company is an umbrella structure with multiple compartments (collectively the "subfunds", each being a "subfund"). The Company is a single legal entity. With respect to the shareholders, each subfund is regarded as being separate from the others. The assets of a subfund can only be used to offset the liabilities which the subfund concerned has assumed.

The Company is empowered to establish new subfunds and/or to liquidate existing ones at any time or to establish various share classes with specific characteristics within these subfunds. The current sales prospectus shall be updated following the establishing of a new subfund or new share class. The Company is unlimited with regard to duration and total assets.

The sum of the subfunds' net assets forms the total net assets of the Company, which at any time correspond to the share capital of the Company and consist of fully paid in and non-par-value shares (the "shares").

As at 31 January 2023, the following subfund is active:

UBS (Lux) Investment SICAV	Currency of account
– China A Opportunity (USD)	USD

Various share classes can be offered for the subfunds. Information on which share classes are available for which subfund can be obtained from the Administrative Agent or at www.ubs.com/funds.

"P"

Shares in classes with "P" in their name are available to all investors. Their smallest tradable unit is 0.001. Unless the Company decides otherwise, the initial issue price of these shares amounts to AUD 100, CAD 100, CHF 100, CZK 2,000, DKK 700, EUR 100, GBP 100, HKD 1,000, JPY 10,000, NOK 900, PLN 500, RMB 1,000, RUB 3,500, SEK 700, SGD 100 or USD 100.

"N"

Shares in classes with "N" in their name (shares with restrictions on the distribution partners or countries) are issued exclusively through sales agents domiciled in Spain, Italy, Portugal and Germany authorized by UBS Asset Management Switzerland AG, as well as, where appropriate, through sales agents in further distribution countries, provided this has been decided by the Company. No entry costs shall be charged for these classes, even if they have additional characteristics. Their smallest tradable unit is 0.001. Unless the Company decides otherwise, the initial issue price of these shares amounts to AUD 100, CAD 100, CHF 100, CZK 2,000, EUR 100, GBP 100, HKD 1,000, JPY 10,000, PLN 500, RMB 1,000, RUB 3,500, SEK 700, SGD 100 or USD 100.

"K-1"

Shares in classes with "K-1" in their name are available to all investors. Their smallest tradable unit is 0.001. The minimum investment amount is equivalent to the initial issue price of the share class and is applicable on the level of the clients of financial intermediaries. This minimum investment amount must be met or exceeded with every subscription order that is placed. Unless the Company decides otherwise, the initial issue price of these shares amounts to AUD 5 million, CAD 5 million, CHF 5 million, CZK 100 million, DKK 35 million, EUR 3 million, GBP 2.5 million, HKD 40 million, JPY 500 million, NOK 45 million,

PLN 25 million, RMB 35 million, RUB 175 million, SEK 35 million, SGD 5 million or USD 5 million.

"K-B"

Shares in classes with "K-B" in their name are exclusively reserved for investors who have signed a written agreement with UBS Asset Management Switzerland AG or one of its authorised distributors on investing in one or more subfunds of this umbrella fund. The costs for asset management are charged to investors under the aforementioned agreements. Their smallest tradable unit is 0.001. Unless the Company decides otherwise, the initial issue price of these shares amounts to AUD 100, BRL 400, CAD 100, CHF 100, CZK 2,000, DKK 700 EUR 100, GBP 100, HKD 1,000, JPY 10,000, NZD 100, NOK 900, PLN 500, RMB 1,000, RUB 3,500, SEK 700, SGD 100, USD 100 or ZAR 1,000.

"K-X"

Shares in classes with "K-X" in their name are exclusively reserved for investors who have signed a written agreement on investing in one or more subfunds of this umbrella fund with UBS Asset Management Switzerland AG or with one of its authorized counterparties. The costs for asset management, fund administration (comprising the costs of the Company, administration and Custodian Bank) and distribution are charged to investors under the aforementioned agreements. Their smallest tradable unit is 0.001. Unless the Company decides otherwise, the initial issue price of these shares amounts to AUD 100, CAD 100, CHF 100, CZK 2,000, DKK 700, EUR 100, GBP 100, HKD 1,000, JPY 10,000, NOK 900, PLN 500, RMB 1,000, RUB 3,500, SEK 700, SGD 100 or USD 100.

"F"

Shares in classes with "F" in their name are exclusively available to affiliates of UBS Group AG. The maximum flat fee for this class does not include distribution costs. The shares may be acquired by affiliates of UBS Group AG only for their own account or as part of discretionary asset management mandates concluded with affiliates of UBS Group AG. In the latter case, the shares will be returned to the Company at the prevailing net asset value at no charge upon termination of the mandate. The smallest tradable unit of these shares is 0.001. Unless the Company decides otherwise, the initial issue price of these shares amounts to AUD 100, CAD 100, CHF 100, CZK 2,000, DKK 700, EUR 100, GBP 100, HKD 1,000, JPY 10,000, NOK 900, PLN 500, RMB 1,000, RUB 3,500, SEK 700, SGD 100 or USD 100.

"Q"

Shares of classes containing "Q" in their name are offered exclusively to financial intermediaries who (i) are investing on their own behalf, and/or (ii) who are not allowed to be paid distribution commissions according to regulatory requirements and/or (iii) can only offer their clients classes with no retrocessions, where these are

available in the investment fund in question, in accordance with written agreements or agreements on fund savings plans concluded with their clients. Investments that no longer meet the above conditions may be forcibly redeemed at the prevailing net asset value or exchanged for another class of the subfund. The Company and the Management Company are not liable for any tax consequences that may result from a forcible redemption or exchange.

The smallest tradable unit of these shares is 0.001. Unless the Company decides otherwise, the initial issue price of these shares amounts to AUD 100, BRL 400, CAD 100, CHF 100, CZK 2,000, DKK 700 EUR 100, GBP 100, HKD 1,000, JPY 10,000, NOK 900, NZD 100, PLN 500, RMB 1,000, RUB 3,500, SEK 700, SGD 100, USD 100 or ZAR 1,000.

"I-A1"

Shares in classes with "I-A1" in their name are exclusively reserved for institutional investors within the meaning of Article 174(2)(c) of the Law of 2010. The maximum flat fee for this class does not include distribution costs. Their smallest tradable unit is 0.001. Unless the Company decides otherwise, the initial issue price of these shares amounts to AUD 100, CAD 100, CHF 100, CZK 2,000, DKK 700, EUR 100, GBP 100, HKD 1,000, JPY 10,000, NOK 900, PLN 500, RMB 1,000, RUB 3,500, SEK 700, SGD 100 or USD 100.

"I-A2"

Shares in classes with "I-A2" in their name are exclusively reserved for institutional investors within the meaning of Article 174(2)(c) of the Law of 2010. The maximum flat fee for this class does not include distribution costs. Their smallest tradable unit is 0.001. Unless the Company decides otherwise, the initial issue price of these shares amounts to AUD 100, CAD 100, CHF 100, CZK 2,000, DKK 700, EUR 100, GBP 100, HKD 1,000, JPY 10,000, NOK 900, PLN 500, RMB 1,000, RUB 3,500, SEK 700, SGD 100 or USD 100. The minimum subscription amount for these shares is CHF 10 million (or foreign currency equivalent).

Upon subscription,

- (i) a minimum subscription must be made pursuant to the list above or,
- (ii) based on a written agreement of the institutional investor with UBS Asset Management Switzerland AG (or with one its authorized counterparties) or on the written approval of UBS Asset Management Switzerland AG (or one its authorised contractual partners), the investor's total assets managed by UBS or its portfolio in collective capital investments of UBS must be more than CHF 30 million (or the corresponding currency equivalent), or
- (iii) the institutional investor must be an institution for occupational retirement provision that is part

of UBS Group AG or must be one of its whollyowned group companies.

The management company may waive the minimum subscription if the total assets under management at UBS or the holdings of UBS collective investment schemes by institutional investors exceed CHF 30 million within a specified period.

"I-A3"

Shares in classes with "I-A3" in their name are exclusively reserved for institutional investors within the meaning of Article 174(2)(c) of the Law of 2010. The maximum flat fee for this class does not include distribution costs. Their smallest tradable unit is 0.001. Unless the Company decides otherwise, the initial issue price of these shares amounts to AUD 100, CAD 100, CHF 100, CZK 2,000, DKK 700, EUR 100, GBP 100, HKD 1,000, JPY 10,000, NOK 900, PLN 500, RMB 1,000, RUB 3,500, SEK 700, SGD 100 or USD 100. The minimum subscription amount for these shares is CHF 30 million (or foreign currency equivalent).

Upon subscription,

- (i) a minimum subscription must be made pursuant to the list above or,
- (ii) based on a written agreement of the institutional investor with UBS Asset Management Switzerland AG (or with one its authorized counterparties) or on the written approval of UBS Asset Management Switzerland AG (or one its authorised contractual partners), the investor's total assets managed by UBS or its portfolio in collective capital investments of UBS must be more than CHF 100 million (or the corresponding currency equivalent), or
- (iii) the institutional investor must be an institution for occupational retirement provision that is part of UBS Group AG or must be one of its wholly-owned group companies.

The management company may waive the minimum subscription if the total assets under management at UBS or the holdings of UBS collective investment schemes by institutional investors exceed CHF 100 million within a specified period.

"I-B"

Shares in classes with "I-B" in their name are exclusively reserved for institutional investors within the meaning of Article 174(2)(c) of the Law of 2010 who have signed a written agreement on investing in subfunds of this Company with UBS Asset Management Switzerland AG or one of its authorized counterparties. A fee covering the costs for fund administration (comprising the costs of the Company, administration and Custodian Bank) is charged directly to the subfund. The costs for asset management and distribution are charged to investors under the aforementioned agreements. Their smallest tradable unit is 0.001. Unless the Company decides otherwise, the initial issue price of these shares amounts

to AUD 100, CAD 100, CHF 100, CZK 2,000, DKK 700, EUR 100, GBP 100, HKD 1,000, JPY 10,000, NOK 900, PLN 500, RMB 1,000, RUB 3,500, SEK 700, SGD 100 or USD 100.

"I-X"

Shares in classes with "I-X" in their name are exclusively reserved for institutional investors within the meaning of Article 174(2)(c) of the Law of 2010 who have signed a written agreement on investing in subfunds of this Company with UBS Asset Management Switzerland AG or one of its authorized counterparties. The costs for asset management, fund administration (comprising the costs of the Company, administration and Custodian Bank) and distribution are charged to investors under the aforementioned agreements. Their smallest tradable unit is 0.001. Unless the Company decides otherwise, the initial issue price of these shares amounts to AUD 100, CAD 100, CHF 100, CZK 2,000, DKK 700, EUR 100, GBP 100, HKD 1,000, JPY 10,000, NOK 900, PLN 500, RMB 1,000, RUB 3,500, SEK 700, SGD 100 or USD 100.

"U-X"

Shares in classes with "U-X" in their name are exclusively reserved for institutional investors within the meaning of Article 174(2)(c) of the Law of 2010 who have signed a written agreement on investing an amount defined in the prospectus in subfunds of this Company with UBS Asset Management Switzerland AG or one of its authorized counterparties. The costs for asset management, fund administration (comprising the costs of the Company, administration and Custodian Bank) and distribution are charged to investors under the aforementioned agreements. Their smallest tradable unit is 0.001. Unless the Company decides otherwise, the initial issue price of these shares amounts to AUD 10,000, CAD 10,000, CHF 10,000, CZK 200,000, DKK 70'000, EUR 10,000, GBP 10,000, HKD 100,000, JPY 1 million, NOK 90'000, PLN 50,000, RMB 100,000, RUB 350,000, SEK 70,000, SGD 10,000 or USD 10,000.

If investors no longer meet the requirements of a share class, the Company is obliged to request that the investors concerned:

- a) return their shares within 30 calendar days in accordance with the provisions on redemption of shares; or
- b) transfer their shares to a person who meets the aforementioned requirements for acquisition in the share class; or
- c) convert their shares into shares in another share class of the relevant subfund whose acquisition requirements they are able to fulfil.

In addition, the Company is empowered:

- a) to refuse purchase orders for shares at its own discretion;
- b) to redeem at any time shares which were purchased or subscribed to in defiance of an exclusion clause.

Additional characteristics of share classes:

"Currency"

The share classes may be denominated in AUD, CAD, CHF, CZK, DKK, EUR, GBP, HKD, JPY, NOK, PLN, RMB, RUB, SEK, SGD or USD. For share classes issued in the currency of account of the respective subfund, the respective currency will not be included in the share class name. The currency of account features in the name of the relevant subfund.

"hedged"

For share classes whose reference currencies are not identical to the currency of account of the subfund ("share classes in foreign currencies"), the fluctuation risk of the reference currency price for those share classes is hedged against the currency of account of the subfund. Provision is made for the amount of the hedging to be between 95% and 105% of the total net assets of the share class in foreign currency.

Changes in the market value of the portfolio, as well as in subscriptions and redemptions of share classes in foreign currencies, can result in the hedging temporarily surpassing the aforementioned range. The Company and the Investment Manager will then take all the necessary steps to bring the hedging back within the aforementioned limits.

The hedging described has no effect on possible currency risks resulting from investments denominated in a currency other than the respective subfund's currency of account.

RMB denominated share classes

Investors should note that the Renminbi (ISO 4217 currency code: CNY), abbreviated RMB, the official currency of the PRC, is traded on two markets, namely as onshore RMB (CNY) in mainland China and offshore RMB (CNH) outside mainland China.

Share classes denominated in RMB are shares whose net asset value is calculated in offshore RMB (CNH). Onshore RMB (CNY) is not a freely convertible currency and is subject to foreign exchange control policies and repatriation restrictions imposed by the PRC government. Offshore RMB (CNH), on the other hand, may be traded freely against other currencies, particularly EUR, CHF and USD. This means the exchange rate between offshore RMB (CNH) and other currencies is determined on the basis of supply and demand relating to the respective currency pair.

RMB convertibility between offshore RMB (CNH) and onshore RMB (CNY) is a regulated currency process subject to foreign exchange control policies and repatriation restrictions imposed by the PRC government in coordination with offshore regulatory or governmental agencies (e.g. the Hong Kong Monetary Authority).

Prior to investing in RMB classes, investors should bear in mind that the requirements relating to regulatory reporting and fund accounting of offshore RMB (CNH) are not clearly regulated. Furthermore, investors should be aware that offshore RMB (CNH) and onshore RMB (CNY) have different exchange rates against other currencies. The value of offshore RMB (CNH) can potentially differ significantly from that of onshore RMB (CNY) due to a number of factors including, without limitation, foreign exchange control policies and repatriation restrictions imposed by the PRC government at certain times, as well as other external market forces. Any devaluation of offshore RMB (CNH) could adversely affect the value of investors' investments in the RMB classes. Investors should therefore take these factors into account when calculating the conversion of their investments and the ensuing returns from offshore RMB (CNH) into their target currency.

Prior to investing in RMB classes, investors should also bear in mind that the availability and tradability of RMB classes, and the conditions under which they may be available or traded, depend to a large extent on the political and regulatory developments in the PRC. Thus, no guarantee can be given that offshore RMB (CNH) or the RMB classes will be offered and/or traded in future, nor can there be any guarantee as to the conditions under which offshore RMB (CNH) and/or RMB classes may be made available or traded. In particular, since the currency of account of the relevant subfunds offering the RMB classes would be in a currency other than offshore RMB (CNH), the ability of the relevant subfund to make redemption payments in offshore RMB (CNH) would be subject to the subfund's ability to convert its currency of account into offshore RMB (CNH), which may be restricted by the availability of offshore RMB (CNH) or other circumstances beyond the control of the Management Company.

The hedging of the fluctuation risk will be carried out as described above under "hedged".

Potential investors should be aware of the risks of reinvestment, which could arise if the RMB class has to be liquidated early due to political and/or regulatory circumstances. This does not apply to the reinvestment risk due to liquidation of a share class and/or the subfund in accordance with the section "Liquidation of the Company, its subfunds and share classes".

"acc"

For share classes with "-acc" in their name, income is not distributed unless the Company decides otherwise.

"dist"

For share classes with "-dist" in their name, income is distributed unless the Company decides otherwise.

"qdist"

Shares in classes with "-qdist" in their name may make quarterly distributions, excluding fees and expenses. They may also make distributions out of the capital (this can contain, inter alia, realised and unrealised net gains in the net asset value) ("capital"). Distributions out of capital result in the reduction of an investor's original capital invested in the subfund. Also, any distributions from the income and/or involving the capital result in an immediate reduction in the net asset value per share of the subfund. Investors in certain countries may be subject to higher tax rates on distributed capital than on any capital gains from the sale of shares. Some investors may therefore prefer to subscribe to accumulating (-acc) rather than distributing (-dist, -qdist) share classes. Investors may be taxed at a later point in time on income and capital arising on accumulating (-acc) share classes compared to distributing (-dist) share classes. Investors should seek their own tax advice.

"mdist"

Shares in classes with "-mdist" in their name may make monthly distributions excluding fees and expenses. They may also make distributions out of the capital. Distributions out of capital result in the reduction of an investor's original capital invested in the subfund. Also, any distributions from the income and/or involving the capital result in an immediate reduction of the net asset value per share of the subfund. Investors in certain countries may be subject to higher tax rates on distributed capital than on any capital gains from the sale of Company shares. Some investors may therefore prefer to subscribe to accumulating (-acc) rather than distributing (-dist, -mdist) share classes. Investors may be taxed at a later point in time on income and capital arising on accumulating (-acc) share classes compared to distributing (-dist) share classes. Investors should seek their own tax advice. The maximum entry costs for shares in classes with "-mdist" in their name are 6%.

"UKdist"

For share classes with "UKdist" in their name, the Company intends to distribute a sum which corresponds to 100% of the reportable income within the meaning of the UK reporting fund rules when the share classes are subject to the reporting fund rules. The Company does not intend to make available taxable values in other countries for these share classes, as they are intended for investors whose investment in the share class is liable to tax in the UK.

"2%", "4%", "6%", "8%"

Shares in classes with "2%" / "4%" / "6%" / "8%" in their name may make monthly (-mdist), quarterly (-qdist) or annual (-dist) distributions at the respective aforementioned annual percentage rates, gross of fees and expenses. The distribution amount is calculated based on the net asset value of the respective share class at the end of the month

(in the case of monthly distributions), financial quarter (in the case of quarterly distributions) or financial year (in the case of annual distributions). These share classes are suitable for investors who wish for more stable distributions, unrelated to past or expected returns or income.

Distributions can thus also be made out of the capital. Distributions out of capital result in the reduction of an investor's original capital invested in the subfund. Also, any distributions from the income and/or involving the capital result in an immediate reduction of the net asset value per share of the subfund. Investors in certain countries may be subject to higher tax rates on distributed capital than on any capital gains from the sale of Company shares. Some investors may therefore prefer to subscribe to accumulating (-acc) rather than distributing (-dist, -qdist, -mdist) share classes. Investors may be taxed at a later point in time on income and capital arising on accumulating (-acc) share classes compared to distributing (-dist, -qdist, -mdist) share classes. Investors should seek their own tax advice.

"Series of shares"

The indication "2", "3", or "4" in the name of a share class (other than "I-A2" or "I-A3") refers to the fact that the shares in question are part of the same series "2", "3", or "4" within the share class in question. However, the terms and conditions of all shares of the different series within the same share class are identical.

"Seeding"

Shares in classes with "seeding" in their name are only offered for a limited period of time. At the end of this period, no further subscriptions are permitted unless the Company decides otherwise. However, these shares may still be redeemed in accordance with the conditions for the redemption of shares. Unless the Company decides otherwise, the smallest tradeable unit, the initial issue price and the minimum subscription amount are those of the aforementioned asset classes.

At general meetings, the shareholder has the right to one vote per share held, irrespective of the difference in value of shares in the respective subfunds. Shares of a particular subfund or class carry the right of one vote per share held when voting at meetings affecting this subfund or class.

The annual general meeting takes place once a year at the registered office of the Company or such other place in the Grand Duchy of Luxembourg, as may be specified in the convening notice of such meeting.

The financial year of the Company ends on 31 January.

The shares of the subfunds of the Company are not listed on the Luxembourg Stock Exchange.

The issue and redemption of Company shares are subject to the regulations prevailing in the country concerned.

Only the information contained in the sales prospectus and in one of the documents referred to therein shall be deemed to be valid.

The annual and semi-annual reports shall be available free of charge to shareholders at the registered office of the Company and the Custodian Bank.

No subscription may be accepted on the basis of the financial reports. Subscriptions are accepted only on the basis of the current sales prospectus accompanied by the latest annual report and the latest semi-annual report if available.

The figures stated in this report are historical and not necessarily indicative of future performance.



Audit report

To the Shareholders of UBS (Lux) Investment SICAV

Our opinion

In our opinion, the accompanying financial statements give a true and fair view of the financial position of UBS (Lux) Investment SICAV (the "Fund") as at 31 January 2023, and of the results of its operations and changes in its net assets for the year then ended in accordance with Luxembourg legal and regulatory requirements relating to the preparation and presentation of the financial statements.

What we have audited

The Fund's financial statements comprise:

- the combined statement of net assets for the Fund and the statement of net assets for its sub-fund as at 31 January 2023;
- the statement of investments and other net assets as at 31 January 2023;
- the combined statement of operations for the Fund and the statement of operations for its sub-fund for the year then ended;
- the combined statement of changes in net assets for the Fund and the statement of changes in net assets for its sub-fund for the year then ended; and
- the notes to the financial statements, which include a summary of significant accounting policies.

Basis for opinion

We conducted our audit in accordance with the Law of 23 July 2016 on the audit profession (Law of 23 July 2016) and with International Standards on Auditing (ISAs) as adopted for Luxembourg by the "Commission de Surveillance du Secteur Financier" (CSSF). Our responsibilities under the Law of 23 July 2016 and ISAs as adopted for Luxembourg by the CSSF are further described in the "Responsibilities of the "Réviseur d'entreprises agréé" for the audit of the financial statements" section of our report.

We believe that the audit evidence we have obtained is sufficient and appropriate to provide a basis for our opinion.

We are independent of the Fund in accordance with the International Code of Ethics for Professional Accountants, including International Independence Standards, issued by the International Ethics Standards Board for Accountants (IESBA Code) as adopted for Luxembourg by the CSSF together with the ethical requirements that are relevant to our audit of the financial statements. We have fulfilled our other ethical responsibilities under those ethical requirements.

Other information

The Board of Directors of the Fund is responsible for the other information. The other information comprises the information stated in the annual report but does not include the financial statements and our audit report thereon.



Our opinion on the financial statements does not cover the other information and we do not express any form of assurance conclusion thereon.

In connection with our audit of the financial statements, our responsibility is to read the other information identified above and, in doing so, consider whether the other information is materially inconsistent with the financial statements or our knowledge obtained in the audit, or otherwise appears to be materially misstated. If, based on the work we have performed, we conclude that there is a material misstatement of this other information, we are required to report that fact. We have nothing to report in this regard.

Responsibilities of the Board of Directors of the Fund for the financial statements

The Board of Directors of the Fund is responsible for the preparation and fair presentation of the financial statements in accordance with Luxembourg legal and regulatory requirements relating to the preparation and presentation of the financial statements, and for such internal control as the Board of Directors of the Fund determines is necessary to enable the preparation of financial statements that are free from material misstatement, whether due to fraud or error.

In preparing the financial statements, the Board of Directors of the Fund is responsible for assessing the Fund's ability to continue as a going concern, disclosing, as applicable, matters related to going concern and using the going concern basis of accounting unless the Board of Directors of the Fund either intends to liquidate the Fund or to cease operations, or has no realistic alternative but to do so.

Responsibilities of the "Réviseur d'entreprises agréé" for the audit of the financial statements

The objectives of our audit are to obtain reasonable assurance about whether the financial statements as a whole are free from material misstatement, whether due to fraud or error, and to issue an audit report that includes our opinion. Reasonable assurance is a high level of assurance, but is not a guarantee that an audit conducted in accordance with the Law of 23 July 2016 and with ISAs as adopted for Luxembourg by the CSSF will always detect a material misstatement when it exists. Misstatements can arise from fraud or error and are considered material if, individually or in the aggregate, they could reasonably be expected to influence the economic decisions of users taken on the basis of these financial statements.

As part of an audit in accordance with the Law of 23 July 2016 and with ISAs as adopted for Luxembourg by the CSSF, we exercise professional judgment and maintain professional scepticism throughout the audit. We also:

- identify and assess the risks of material misstatement of the financial statements, whether due to
 fraud or error, design and perform audit procedures responsive to those risks, and obtain audit
 evidence that is sufficient and appropriate to provide a basis for our opinion. The risk of not detecting
 a material misstatement resulting from fraud is higher than for one resulting from error, as fraud may
 involve collusion, forgery, intentional omissions, misrepresentations, or the override of internal
 control;
- obtain an understanding of internal control relevant to the audit in order to design audit procedures that are appropriate in the circumstances, but not for the purpose of expressing an opinion on the effectiveness of the Fund's internal control;
- evaluate the appropriateness of accounting policies used and the reasonableness of accounting estimates and related disclosures made by the Board of Directors of the Fund;



- conclude on the appropriateness of the Board of Directors of the Fund's use of the going concern basis of accounting and, based on the audit evidence obtained, whether a material uncertainty exists related to events or conditions that may cast significant doubt on the Fund's ability to continue as a going concern. If we conclude that a material uncertainty exists, we are required to draw attention in our audit report to the related disclosures in the financial statements or, if such disclosures are inadequate, to modify our opinion. Our conclusions are based on the audit evidence obtained up to the date of our audit report. However, future events or conditions may cause the Fund to cease to continue as a going concern;
- evaluate the overall presentation, structure and content of the financial statements, including the
 disclosures, and whether the financial statements represent the underlying transactions and events
 in a manner that achieves fair presentation.

We communicate with those charged with governance regarding, among other matters, the planned scope and timing of the audit and significant audit findings, including any significant deficiencies in internal control that we identify during our audit.

PricewaterhouseCoopers, Société coopérative Represented by

Luxembourg, 25 May 2023

Andrea Montresori

UBS (Lux) Investment SICAV

Combined Statement of Net Assets

	EUR
Assets	31.1.2023
Investments in securities, cost	2 031 804 126.19
Investments in securities, unrealized appreciation (depreciation)	-352 928 658.94
Total investments in securities (Note 1)	1 678 875 467.25
Cash at banks, deposits on demand and deposit accounts	102 503 580.21
Receivable on subscriptions	13 942 031.48
Prepaid expenses	16 198.70
Other assets	183 897.84
Total Assets	1 795 521 175.48
Liabilities	
Payable on redemptions	-1 473 048.35
Provisions for flat fee (Note 2)	-2 355 111.70
Provisions for taxe d'abonnement (Note 3)	-202 396.76
Provisions for other commissions and fees (Note 2)	-159 573.45
Total provisions	-2 717 081.91
Total Liabilities	-4 190 130.26
Net assets at the end of the financial year	1 791 331 045.22

Combined Statement of Operations

	EUR
Income	1.2.2022-31.1.2023
Interest on liquid assets	276 757.98
Dividends (Note 1)	101 993 017.44
Net income on securities lending	697.13
Other income (Note 1)	535 163.94
Total income	102 805 636.49
Expenses	
Flat fee (Note 2)	-28 318 722.81
Taxe d'abonnement (Note 3)	-629 625.85
Other commissions and fees (Note 2)	-154 529.95
Interest on cash and bank overdraft	-481 040.16
Total expenses	-29 583 918.77
Net income (loss) on investments	73 221 717.72
Positional units (Inna) (Notes 4)	
Realized gain (loss) (Note 1)	100 527 200 05
Realized gain (loss) on market-priced securities without options	-196 537 266.85 -180 917.04
Realized gain (loss) on forward foreign exchange contracts	
Realized gain (loss) on foreign exchange	-7 184 180.41
Total realized gain (loss)	-203 902 364.30
Net realized gain (loss) of the financial year	-130 680 646.58
Changes in unrealized appreciation (depreciation) (Note 1)	
Unrealized appreciation (depreciation) on market-priced securities without options	-235 446 631.14
Total changes in unrealized appreciation (depreciation)	-235 446 631.14
Net increase (decrease) in net assets as a result of operations	-366 127 277.72

Combined Statement of Changes in Net Assets

combined statement or changes in her hosels	
	EUR
	1.2.2022-31.1.2023
Net assets at the beginning of the financial year	2 381 657 848.29*
Subscriptions	232 366 719.83
Redemptions	-456 566 245.18
Total net subscriptions (redemptions)	-224 199 525.35
Net income (loss) on investments	73 221 717.72
Total realized gain (loss)	-203 902 364.30
Total changes in unrealized appreciation (depreciation)	-235 446 631.14
Net increase (decrease) in net assets as a result of operations	-366 127 277.72
Net assets at the end of the financial year	1 791 331 045.22

^{*} Calculated using 31 January 2023 exchange rates. Using 31 January 2022 exchange rates, the combined net asset at the beginning of the year was EUR 2 307 403 662.85.

UBS (Lux) Investment SICAV – China A Opportunity (USD)

Three-year comparison

	ISIN	31.1.2023	31.1.2022	31.1.2021
Net assets in USD		1 945 475 081.66	2 586 599 506.13	3 278 228 672.69
Class F-acc ¹	LU2109608054			
Shares outstanding		293 575.6470	314 302.7480	-
Net asset value per share in USD		79.24	92.28	-
Issue and redemption price per share in USD ²		79.38	92.28	-
Class I-A1-acc	LU1676119669			
Shares outstanding		631 874.9480	1 009 855.7510	1 506 465.2500
Net asset value per share in USD		114.68	133.69	174.35
Issue and redemption price per share in USD ²		114.89	133.69	174.70
Class (EUR) I-A1-acc	LU2084492813			
Shares outstanding		423 431.4610	446 668.4870	382 642.9160
Net asset value per share in EUR		100.39	113.44	136.46
Issue and redemption price per share in EUR ²		100.57	113.44	136.73
Class (EUR) I-A3-acc	LU2262945384			
Shares outstanding		52 489.3000	215 600.0140	323 000.0000
Net asset value per share in EUR		80.61	90.98	109.33
Issue and redemption price per share in EUR ²		80.76	90.98	109.55
Class I-A2-acc	LU1675058645			
Shares outstanding		3 972 842.7990	4 103 604.3820	5 208 491.2860
Net asset value per share in USD		107.95	125.78	163.95
Issue and redemption price per share in USD ²		108.14	125.78	164.28
Class I-B-acc	LU0272096370			
Shares outstanding		191 117.8390	316 628.8450	167 614.4770
Net asset value per share in USD		464.94	536.43	692.43
Issue and redemption price per share in USD ²		465.78	536.43	693.81
Class I-X-acc ³	LU2310058545			
Shares outstanding		202 884.0530	93 831.1480	-
Net asset value per share in USD		70.96	81.74	-
Issue and redemption price per share in USD ²		71.09	81.74	-
Class K-1-acc	LU2081629771			
Shares outstanding		19.3000	20.1000	16.8000
Net asset value per share in USD		4 908 680.92	5 741 913.57	7 513 751.01
Issue and redemption price per share in USD ²		4 917 516.55	5 741 913.57	7 528 778.51
Class K-B-acc⁴	LU2340118715			
Shares outstanding		213 957.9640	172 068.6630	-
Net asset value per share in USD		75.73	87.41	-
Issue and redemption price per share in USD ²		75.87	87.41	-
Class K-X-acc	LU2087456898			
Shares outstanding		133 919.5380	129 516.1410	57 400.3120
Net asset value per share in USD		100.07	115.31	148.64
Issue and redemption price per share in USD ²		100.25	115.31	148.94
Class P-acc	LU0971614614			
Shares outstanding		3 741 823.7950	4 098 247.2370	3 744 167.2890
Net asset value per share in USD		282.40	332.00	436.63
Issue and redemption price per share in USD ²		282.91	332.00	437.50
Class Q-acc	LU1830910938			
Shares outstanding		777 814.7290	1 119 120.7280	1 008 750.7300
Net asset value per share in USD		110.50	129.00	168.47
Issue and redemption price per share in USD ²		110.70	129.00	168.81

¹ First NAV: 17.12.2021 ² See note 1 ³ First NAV: 12.3.2021 ⁴ First NAV: 15.7.2021

Performance

	Currency	2022/2023	2021/2022	2020/2021
Class F-acc	USD	-13.8%	-	-
Class I-A1-acc	USD	-14.0%	-23.5%	46.8%
Class (EUR) I-A1-acc	EUR	-11.6%	-16.8%	34.3%
Class (EUR) I-A3-acc	EUR	-11.5%	-16.7%	-
Class I-A2-acc	USD	-14.0%	-23.5%	46.9%
Class I-B-acc	USD	-13.1%	-22.7%	48.3%
Class I-X-acc	USD	-13.0%	-	-
Class K-1-acc	USD	-14.1%	-23.9%	46.6%
Class K-B-acc	USD	-13.0%	-	-
Class K-X-acc	USD	-12.8%	-22.8%	48.8%
Class P-acc	USD	-14.6%	-24.3%	45.8%
Class Q-acc	USD	-14.0%	-23.8%	46.9%
Benchmark:1				
MSCI China A Onshore	USD	-11.9%	-8.5%	45.2%
MSCI China A Onshore	EUR	-9.4%	-0.4%	31.3%

¹ The subfund is actively managed. The index is a point of reference against which the performance of the subfund may be measured

Report of the Portfolio Manager

In the reporting year from 1 February 2022 to 31 January 2023, China A Opportunity (USD) experienced a roller coaster ride. In the first three quarters, markets consolidated meaningfully on the back of a confluence of global (geopolitical tensions, ADR delisting) and domestic factors (regulatory pressures, COVID outbreak and lockdowns, property downturn). In the last quarter, the market rebounded significantly on the back of the relaxation of COVID restrictions. Most sectors posted doubledigit losses over the period, with the exception of Energy which gained as the oil price was on the rise.

The subfund posted negative performance in absolute terms over the financial year in USD terms. Our holdings in Consumer Staples, Communication Services and Financials were the main drags on performance. Industrials returned slightly positively.

Structure of the Securities Portfolio

Geographical Breakdown as a % of net assets	
China	92.33
Hong Kong	1.39
Total	93.72

Economic Breakdown as a % of net assets	
Pharmaceuticals, cosmetics & medical products	19.44
Banks & credit institutions	17.63
Tobacco & alcohol	15.20
Electrical devices & components	9.31
Food & soft drinks	5.39
Insurance	4.78
Internet, software & IT services	4.44
Miscellaneous trading companies	4.25
Biotechnology	2.90
Chemicals	2.56
Miscellaneous consumer goods	2.03
Packaging industry	1.81
Traffic & transportation	1.32
Building industry & materials	1.09
Textiles, garments & leather goods	0.58
Electronics & semiconductors	0.38
Real Estate	0.33
Finance & holding companies	0.28
Total	93.72

Historical performance is no indicator of current or future performance.

The performance data does not take account of any commissions and costs charged when subscribing and redeeming shares. The performance data was not audited.

Statement of Net Assets

Statement of Net Assets	Hen
Assets	USD 31.1.2023
Investments in securities, cost	2 206 640 871.25
Investments in securities, unrealized appreciation (depreciation)	-383 298 170.04
Total investments in securities (Note 1)	1 823 342 701.21
Cash at banks, deposits on demand and deposit accounts	111 324 013.29
Receivable on subscriptions	15 141 743.29
Prepaid expenses Other assets	17 592.59 199 722.25
Total Assets	1 950 025 772.63
iotal Assets	1 330 023 772.03
Liabilities	
Payable on redemptions	-1 599 804.16
Provisions for flat fee (Note 2)	-2 557 769.06
Provisions for taxe d'abonnement (Note 3)	-219 813.00
Provisions for other commissions and fees (Note 2)	-173 304.75
Total provisions	-2 950 886.81
Total Liabilities	-4 550 690.97
Not assets at the and of the financial year	1 045 475 001 66
Net assets at the end of the financial year	1 945 475 081.66
Statement of Operations	
	USD
Income	1.2.2022-31.1.2023
Interest on liquid assets Dividends (Note 1)	300 573.00 110 769 516.59
Dividends (Note 1) Net income on securities lending	757.12
Other income (Note 1)	581 214.80
Total income	111 652 061.51
Expenses	
Flat fee (Note 2)	-30 755 548.91
Taxe d'abonnement (Note 3)	-683 805.15
Other commissions and fees (Note 2)	-167 827.25
Interest on cash and bank overdraft	-522 433.67
Total expenses	-32 129 614.98
Net income (loss) on investments	79 522 446.53
Net income (1055) on investments	79 322 440.33
Realized gain (loss) (Note 1)	
Realized gain (loss) on market-priced securities without options	-213 449 298.66
Realized gain (loss) on forward foreign exchange contracts	-196 484.95
Realized gain (loss) on foreign exchange	-7 802 379.14
Total realized gain (loss)	-221 448 162.75
Net realized gain (loss) of the financial year	-141 925 716.22
Channelin annualizada annualizada (danna dada a) (Nata 4)	
Changes in unrealized appreciation (depreciation) (Note 1)	-255 706 813.75
Unrealized appreciation (depreciation) on market-priced securities without options	-255 706 813.75 - 255 706 813.75
Total changes in unrealized appreciation (depreciation)	-255 /00 813./5
Net increase (decrease) in net assets as a result of operations	-397 632 529.97
	33. 032 323.31

Statement of Changes in Net Assets

,	USD
	1.2.2022-31.1.2023
Net assets at the beginning of the financial year	2 586 599 506.13
Subscriptions	252 361 876.07
Redemptions	495 853 770.57
Total net subscriptions (redemptions)	-243 491 894.50
Net income (loss) on investments	79 522 446.53
Total realized gain (loss)	-221 448 162.75
Total changes in unrealized appreciation (depreciation)	<u>-255 706 813.75</u>
Net increase (decrease) in net assets as a result of operations	-397 632 529.97
Net assets at the end of the financial year	1 945 475 081.66

Changes in the Number of Shares outstanding

	1.2.2022-31.1.2023
Class	F-acc
Number of shares outstanding at the beginning of the financial year Number of shares issued	314 302.7480 143 772.4820
Number of shares redeemed	-164 499.5830
Number of shares outstanding at the end of the financial year	293 575.6470
Class	I-A1-acc
Number of shares outstanding at the beginning of the financial year	1 009 855.7510
Number of shares issued	159 998.3110
Number of shares redeemed	-537 979.1140
Number of shares outstanding at the end of the financial year	631 874.9480
Class	(EUR) I-A1-acc
Number of shares outstanding at the beginning of the financial year	446 668.4870
Number of shares issued	2 648.3130
Number of shares redeemed	-25 885.3390
Number of shares outstanding at the end of the financial year Class	423 431.4610 (FUR) LA3 acc
Number of shares outstanding at the beginning of the financial year	(EUR) I-A3-acc 215 600.0140
Number of shares issued	44 894.1570
Number of shares redeemed	-208 004.8710
Number of shares outstanding at the end of the financial year	52 489.3000
Class	I-A2-acc
Number of shares outstanding at the beginning of the financial year	4 103 604.3820
Number of shares issued	293 131.2820
Number of shares redeemed	-423 892.8650
Number of shares outstanding at the end of the financial year	3 972 842.7990
Class	I-B-acc
Number of shares outstanding at the beginning of the financial year Number of shares issued	316 628.8450 98 541.5930
Number of shares redeemed	-224 052.5990
Number of shares outstanding at the end of the financial year	191 117.8390
Class	I-X-acc
Number of shares outstanding at the beginning of the financial year	93 831.1480
Number of shares issued	128 830.4520
Number of shares redeemed	-19 777.5470
Number of shares outstanding at the end of the financial year	202 884.0530
Class	K-1-acc
Number of shares outstanding at the beginning of the financial year	20.1000
Number of shares issued Number of shares redeemed	0.4000 -1.2000
Number of shares outstanding at the end of the financial year	19.3000
Class	K-B-acc
Number of shares outstanding at the beginning of the financial year	172 068.6630
Number of shares issued	41 889.3010
Number of shares redeemed	0.0000
Number of shares outstanding at the end of the financial year	213 957.9640
Class	K-X-acc
Number of shares outstanding at the beginning of the financial year	129 516.1410
Number of shares issued	63 693.7770
Number of shares redeemed Number of shares outstanding at the end of the financial year	-59 290.3800
Class	133 919.5380 P-acc
Number of shares outstanding at the beginning of the financial year	4 098 247.2370
Number of shares issued	365 732.3860
Number of shares redeemed	-722 155.8280
Number of shares outstanding at the end of the financial year	3 741 823.7950
Class	Q-acc
Number of shares outstanding at the beginning of the financial year	1 119 120.7280
Number of shares issued	111 518.1180
Number of shares redeemed	-452 824.1170
Number of shares outstanding at the end of the financial year	777 814.7290

UBS (Lux) Investment SICAV – China A Opportunity (USD) Annual report and audited financial statements as of 31 January 2023

Statement of Investments in Securities and other Net Assets as of 31 January 2023

	Description	Quantity/ Nominal	Valuation in USD Unrealized gain (loss) on Futures/ Forward Exchange Contracts/ Swaps (Note 1)	as a % of net assets
	sferable securities and money market instruments listed on an	official stock exchange		
Equit	es			
China				
CNY	ADVANCED MICRO-FAB A CNY1	471 100.00	7 313 015.34	0.38
CNY	ANGEL YEAST CO. LT 'A'CNY1	10 452 980.00	64 324 126.76	3.31
CNY	ANHUI CONCH CEMENT 'A'CNY1	4 862 226.00	21 170 304.49	1.09
CNY	CHENG DE LOLO CO L'A'CNY1	25 325 054.00	33 432 167.12	1.72
CNY	CHINA MERCHANTS BK 'A'CNY1 CHINA TOURISM GROU 'A'CNY1	31 952 972.00 815 161.00	194 878 158.92 25 611 952.18	1.32
CNY	CHONGQING FULING Z 'A'CNY1	1 823 559.00	7 189 576.92	0.37
CNY	DONG-E-E-JIAO CO 'A'CNY1	5 703 514.00	37 131 779.99	1.91
CNY	FUYAO GLASS GROUP 'A'CNY1	6 829 318.00	39 458 124.55	2.03
CNY	GREE ELEC APPLICAN 'A'CNY1	14 284 596.00	73 209 888.99	3.76
CNY	HANGZHOU SILAN MIC 'A'CNY1	3 363 955.00	17 589 079.41	0.90
CNY	HANGZHOU TIGERMED 'A'CNY1	4 127 077.00	71 034 868.55	3.65
CNY	HUALAN BIOLOGICAL 'A'CNY1 I/MONGOLIA YILI IN 'A'CNY1	5 289 078.00 17 150 136.00	17 455 573.80 82 692 846.74	0.90 4.25
CNY	JIANGSU HENGRUI ME 'A'CNY1	12 512 483.00	78 164 246.79	4.23
CNY	JOEONE CO LTD 'A'CNY1	9 068 590.00	11 300 590.92	0.58
CNY	KWEICHOW MOUTAL 'A'CNY1	674 351.00	184 208 866.66	9.47
CNY	LUZHOU LAO JIAO CO 'A'CNY1	1 926 572.00	67 574 506.83	3.47
HKD	MEITUAN USD0.00001 (A & B CLASS)	65 600.00	1 461 274.27	0.07
CNY	MIDEA GROUP CO LTD CNY1	11 057 611.00	90 333 675.27	4.64
USD	NETEASE INC ADR REP 25 COM USDO.0001	145 400.00	13 024 932.00	0.67
HKD CNY	NETEASE INC USD0.0001 PING AN BANK CO LT 'A'CNY1	2 236 202.00 66 726 283.00	39 855 760.17 148 029 359.70	2.05 7.61
CNY	PING AN INSURANCE 'A'CNY1	12 328 716.00	93 017 995.04	4.78
HKD	TENCENT HLDGS LIMI HKD0.00002	656 000.00	31 987 344.03	1.64
CNY	WANHUA CHEMICAL GR 'A'CNY1	3 491 073.00	49 914 911.68	2.57
CNY	WUXI APPTEC CO LTD A CNY1	4 091 830.00	56 469 730.79	2.90
CNY	YIBIN WULIANGYE 'A'CNY1	1 420 422.00	43 935 236.75	2.26
CNY	YUNNAN BAIYAO GRP 'A'CNY1	18 672 128.00	158 784 729.02	8.16
CNY Total C	YUNNAN ENERGY NEW A CNY1 hina	1 528 278.00	35 258 993.69 1 795 813 617.37	1.81 92.31
Hong	· · · · · · · · · · · · · · · · · · ·			
HKD		27 020 000 00	6 300 080 56	0.22
HKD	CHINA JINMAO HOLDI NPV CSPC PHARMACEUTICA HKDO.10	27 826 000.00 13 298 000.00	6 390 089.56 15 167 273.10	0.33 0.78
HKD	SHN INTL HLDGS HKD1	5 622 000.00	5 472 667.19	0.78
	long Kong	2	27 030 029.85	1.39
iotai	Equities		1 822 843 647.22	93.70
	Transferable securities and money market instruments listed on an official exchange		1 822 843 647.22	93.70
Tran	sferable securities and money market instruments not listed or Ilated market	n an official stock exchange and not		33.7
regu Equit				
_				
Equit China HKD	BRONCUS HOLDING CO USDO.000025	1 650 500.00	499 053.99	
Equit China HKD Total C	BRONCUS HOLDING CO USD0.000025 hina	1 650 500.00	499 053.99	0.02
Equit China HKD Total C	BRONCUS HOLDING CO USDO.000025 hina Equities	1 650 500.00		0.02
Equit China HKD Total C	BRONCUS HOLDING CO USD0.000025 hina	1 650 500.00	499 053.99	0.02
Equit China HKD Total C Total Total Total stock	BRONCUS HOLDING CO USDO.000025 hina Equities Transferable securities and money market instruments not listed on an official	1 650 500.00	499 053.99 499 053.99	0.02
Equit China HKD Total C Total Total Total Total Total Stock	BRONCUS HOLDING CO USDO 000025 hina Equities Transferable securities and money market instruments not listed on an official exchange and not traded on another regulated market investments in securities	1 650 500.00	499 053.99 499 053.99 499 053.99 1 823 342 701.21	0.02 0.02 0.02 93.72
Equit China HKD Total C Total Total Stock Total Cash	BRONCUS HOLDING CO USDO.000025 hina Equities Transferable securities and money market instruments not listed on an official exchange and not traded on another regulated market investments in securities at banks, deposits on demand and deposit accounts and other liquid assets	1 650 500.00	499 053.99 499 053.99 499 053.99 1 823 342 701.21 111 324 013.29	0.02 0.02 0.02 0.02 93.72
Equit China HKD Total C Total Total stock Total Cash Other	BRONCUS HOLDING CO USDO 000025 hina Equities Transferable securities and money market instruments not listed on an official exchange and not traded on another regulated market investments in securities	1 650 500.00	499 053.99 499 053.99 499 053.99 1 823 342 701.21	0.02 0.02 0.02 93.72

Notes to the Financial Statements

Note 1 – Summary of significant accounting policies

The financial statements have been prepared in accordance with the generally accepted accounting principles for investment funds in Luxembourg. The significant accounting policies are summarised as follows:

a) Calculation of the net asset value

The net asset value per share of any share class is expressed in the reference currency of the share class concerned and is calculated on every business day (the "Valuation Day"). The net asset value per share is calculated by dividing the overall net assets of the subfund attributable to each share class by the number of shares issued in the particular share class of the subfund.

However, the net asset value of a share may also be calculated on days on which no shares are issued or redeemed as specified in the sales prospectus. Such net asset value may be published but may only be used for performance calculations and statistics or fee calculations, but in no case as a basis for subscription and redemption orders.

In this context, "business day" refers to the normal bank business days (i.e. each day on which banks are open during normal business hours) in Luxembourg, with the exception of 24 and 31 December and of individual, non-statutory rest days as well as days on which exchanges in the main countries in which a subfund invests or in Hong Kong or in China are closed or 50% or more subfund investments cannot be adequately valued.

The percentage of the net asset value which is attributable to each respective share class of a subfund is determined by the ratio of the shares issued in each share class to the total number of shares issued in the subfund, and will change each time shares are issued or redeemed.

b) Valuation principles

- The value of any cash either in hand or on deposit as well as bills and demand notes and accounts receivable, prepaid expenses, cash dividends and interest declared or accrued as aforesaid and not yet received is deemed to be the full amount thereof, unless in any case the same is unlikely to be paid or received in full, in which case the value thereof is arrived at after making such discount as may be considered appropriate in such case to reflect the true value thereof.
- Securities, derivatives and other investments listed on an official stock exchange are valued at the last known

market prices. If the same security, derivative or other investment is quoted on several stock exchanges, the last available quotation on the stock exchange that represents the major market for this investment will apply.

In the case of securities, derivatives and other investments where trading of these assets on the stock exchange is thin but which are traded between securities dealers on a secondary market using standard market price formation methods, the Company can use the prices on this secondary market as the basis for their valuation of these securities and other investments. Securities, derivatives and other investments that are not listed on a stock exchange, but that are traded on another regulated market which is recognised, open to the public and operates regularly, in a due and orderly fashion, are valued at the last available price on this market.

- Securities and other investments that are not listed on a stock exchange or traded on any other regulated market, and for which no reliable and appropriate price can be obtained, will be valued by the Company according to other principles chosen by it in good faith on the basis of the likely sales prices.
- The valuation of derivatives that are not listed on a stock exchange (OTC derivatives) is made by reference to independent pricing sources. In case only one independent pricing source of a derivative is available, the plausibility of the valuation price obtained will be verified by employing methods of calculation recognised by the Company, based on the market value of the underlying instrument from which the derivative has been derived.
- Units or shares of other UCITS and/or undertakings for collective investment ("UCIs") will be valued at their last net asset value. Certain units or shares of other UCITS and/or UCIs may be valued based on an estimate of the value provided by a reliable price provider independent from the target fund's investment manager or investment adviser (Estimated Pricing).
- The value of money market instruments which are not listed on a stock exchange or traded on another regulated market open to the public is based on the appropriate curves. The valuation based on the curves refers to the interest rate and credit spread components. The following principles are applied in this process: for each money market instrument, the interest rates nearest the residual maturity are interpolated. The interest rate calculated in this way is converted into a market price by adding a credit spread that reflects the underlying borrower. This credit spread is adjusted if there is a significant change in the credit rating of the borrower.

Interest income earned by subfunds between the Order Date concerned and the respective Settlement Date may be included in the valuation of the assets of the subfunds concerned. The asset value per share on a given valuation date may therefore include projected interest earnings.

- Securities, money market instruments, derivatives and other investments that are denominated in a currency other than the currency of account of the relevant subfund and which are not hedged by means of currency transactions are valued at the middle currency rate (midway between the bid and offer rate) known in Luxembourg or, if not available, on the most representative market for this currency.
- Time deposits and fiduciary investments are valued at their nominal value plus accumulated interest.
- The value of swap transactions is calculated by an external service provider, and a second independent valuation is made available by another external service provider. The calculation is based on the net present value of all cash flows, both inflows and outflows. In some specific cases, internal calculations based on models and market data available from Bloomberg and/or broker statement valuations may be used. The valuation methods depend on the respective security and are determined pursuant to the UBS Valuation Policy.

The actual costs of purchasing or selling assets and investments for a subfund may deviate from the latest available price or net asset value used, as appropriate, in calculating the Net Asset Value per Share due to duties and charges and spreads from buying and selling prices of the underlying investments. These costs have an adverse effect on the value of a subfund and are known as "dilution". To mitigate the effects of dilution, the Board may, at its discretion, make a dilution adjustment to the Net Asset Value per Share.

Shares will in principle be issued and redeemed on the basis of a single price, i.e., the Net Asset Value per Share. However – to mitigate the effect of dilution – the Net Asset Value per Share will be adjusted on any Valuation Day in the manner set out below depending on whether or not a subfund is in a net subscription position or in a net redemption position on such Valuation Day. Where there is no dealing on a subfund or Class of a subfund on any Valuation Day, the applicable price will be the unadjusted Net Asset Value per Share. The Board retains the discretion in relation to the circumstances under which to make such a dilution adjustment and intends to utilise a partial swing pricing mechanism. As a general rule, the requirement to make a dilution adjustment will depend upon the volume of subscriptions or redemptions of Shares in the relevant subfund. The Board may make a dilution adjustment if, in its opinion, the existing Shareholders (in case of subscriptions) or remaining Shareholders (in case of redemptions) might otherwise be adversely affected. In particular, the dilution adjustment may be made where, for example but without limitation:

- (a) a subfund is in continual decline (i.e. is experiencing a net outflow of redemptions);
- (b) a subfund is experiencing large levels of net subscriptions relevant to its size;
- (c) a subfund is experiencing a net subscription position or a net redemption position on any Valuation Day; or
- (d) in any other case where the Board is of the opinion that the interests of Shareholders require the imposition of a dilution adjustment.

The dilution adjustment will involve adding to, when the subfund is in a net subscription position, and deducting from, when the subfund is in a net redemption position, the Net Asset Value per Share such figure as the Board considers represents an appropriate figure to meet duties and charges and spreads. In particular, the Net Asset Value of the relevant subfund will be adjusted (upwards or downwards) by an amount which reflects (i) the estimated fiscal charges, (ii) dealing costs that may be incurred by the subfund and (iii) the estimated bid/ offer spread of the assets in which the subfund invests. As certain stock markets and jurisdictions may have different charging structures on the buy and sell sides, the resulting adjustment may be different for net inflows than for net outflows. Adjustments will however be limited to a maximum of 2% of the then applicable Net Asset Value per Share.

The Net Asset Value of each Class in the subfund will be calculated separately but any dilution adjustment will in percentage terms affect the Net Asset Value of each Class in an identical manner. The dilution adjustment will be applied on the capital activity at the level of the subfund and will not address the specific circumstances of each individual investor transaction.

For the subfund the Swing Pricing methodology is applied.

If there were Swing Pricing adjustments to the net asset value at the end of the period, this can be seen from the most important figures section of the net asset value information of the subfunds. The issue and redemption price per share represents the adjusted net asset value.

When applicable, the swing pricing income is disclosed under the caption "Other income" in the statement of operations.

In circumstances where the interests of the Company or its shareholders so justify (avoidance of market timing practices, for example), the Board of Directors of the Company may take any appropriate measures, such as applying a fair value pricing methodology to adjust the value of the Company's assets.

The Board of Directors of the Company is authorized to apply other generally recognized and auditable valuation criteria chosen in good faith in order to achieve an appropriate valuation of the net asset value if, due to extraordinary circumstances, a valuation in accordance with the above-mentioned regulations proves to be unfeasible or inaccurate.

In the case of extraordinary circumstances, additional valuations, which will affect the prices of the shares to be subsequently issued or redeemed, may be carried out within one Valuation Day.

c) Valuation of forward foreign exchange contracts The unrealized gain (loss) of outstanding forward foreign exchange contracts is valued on the basis of the forward exchange rates prevailing at valuation date.

d) Valuation of financial futures contracts

Financial futures contracts are valued based on the latest available published price applicable on the valuation date. Realized gains and losses and the changes in unrealized gains and losses are recorded in the statement of operations. The realized gains and losses are calculated in accordance with the FIFO method, i.e. the first contracts acquired are regarded as the first to be sold.

e) Net realized gains (losses) on sales of securities The realized gains or losses on the sales of securities are calculated on the basis of the average cost of the securities sold.

f) Conversion of foreign currencies

Bank accounts, other net assets and the valuation of the investments in securities held denominated in currencies other than the reference currency of the different subfunds are converted at the mid closing spot rates on the valuation date. Income and expenses denominated in currencies other than the currency of the different subfunds are converted at the mid closing spot rates at payment date. Gain or loss on foreign exchange is included in the statement of operations.

The cost of securities denominated in currencies other than the reference currency of the different subfunds is converted at the mid closing spot rate on the day of acquisition.

g) Accounting of securities' portfolio transactions The securities' portfolio transactions are accounted for the bank business day following the transaction day.

h) Combined financial statements

The combined financial statements of the Company are expressed in EUR. The various items of the combined statement of net assets, combined statement of operations and the combined statement of changes in net assets as of 31 January 2023 of the Company are equal

to the sum of the corresponding items in the financial statements of each subfund.

The following exchange rate was used for the conversion of the combined financial statements as of 31 January 2023:

Exch	ang	ge r	ate		
EUR	1	=	USD	1.086050	

i) Income recognition

Dividends, net of withholding tax, are recognized as income on the "ex-dividend" date. Interest on securities is accrued on a daily basis net of withholding tax.

Note 2 – Expenses paid by the Company

The Company pays a maximum monthly flat fee for share classes "P", "N", "K-1", "F", "Q", "I-A1", "I-A2", "I-A3", calculated on the average net asset value of the subfunds as shown in the table below:

UBS (Lux) Investment SICAV – China A Opportunity (USD)

	"Maximum Flat Fee p.a."	Maximum Flat Fee p.a. for share classes with "hedged"
Share classes with "P" in their name	2.000%	2.050%
Share classes with "N" in their name	2.400%	2.450%
Share classes with "K-1" in their name	1.500%	1.530%
Share classes with "K-B" in their name	0.160%	0.160%
Share classes with "K-X" in their name	0.000%	0.000%
Share classes with "F" in their name	1.100%	1.130%
Share classes with "Q" in their name	1.300%	1.350%
Share classes with "I-A1" in their name	1.200%	1.230%
Share classes with "I-A2" in their name	1.150%	1.180%
Share classes with "I-A3" in their name	1.100%	1.130%
Share classes with "I-B" in their name	0.160%	0.160%
Share classes with "I-X" in their name	0.000%	0.000%
Share classes with "U-X" in their name	0.000%	0.000%

Out of the aforementioned maximum Flat fee the following is included:

1. For the management, administration, investment management and distribution of the Company (if applicable), as well as for all the tasks of the Depositary, such as the safekeeping and supervision of the Company's assets, the handling of payment transactions and all other tasks listed in the section "Depositary and Main Paying Agent", a maximum flat fee based on the net asset value of the Company is paid from the Company's assets, in accordance with the following provisions: this fee is charged to the Company's assets on a pro rata basis upon every calculation of net asset value and paid on a monthly basis (maximum flat fee).

The maximum flat fee for share classes with "hedged" in their name may include foreign exchange risk hedging charges. The actual maximum rate applied to the flat fee can be found in the annual and semi-annual reports.

- 2. The maximum flat fee does not include the following fees and additional expenses, which are also charged to the Company's assets:
 - a) all additional expenses related to management of the Company's assets for the sale and purchase of assets (bid/offer spread, brokerage fees in line with the market, commissions, fees, taxes, levies, etc.). These expenses are generally calculated upon the purchase or sale of the respective assets. In derogation hereto, these additional expenses, which arise through the sale and purchase of assets in connection with the settlement of the issue and redemption of units, are covered by the application of the swing pricing principle pursuant to the sections "Net asset value" and "Conditions for the issue and redemption of shares";
 - b) fees of the supervisory authority for the establishment, amendment, liquidation and merger of the Company, as well as all fees of the supervisory authorities and any stock exchanges on which the subfunds are listed;
 - c) auditor's fees for the annual audit and certification in connection with the establishment, amendment, liquidation and merger of the Company, as well as any other fees paid to the auditor for the services it provides in relation to the administration of the Company and as permissible by law;
 - d) fees for legal and tax advisers, as well as notaries, in connection with the establishment, registration in distribution countries, amendment, liquidation and merger of the Company, as well as for the general safeguarding of the interests of the Company and its investors, insofar as this is not expressly prohibited by law;
 - e) costs for the publication of the Company's net asset value and all costs for notices to investors, including translation costs;
 - f) costs for the Company's legal documents (prospectuses, the PRIIPs KID (Packaged Retail and Insurance-based Investment Products Key Information Document), annual and semi-annual reports, as well as all other documents legally required in the countries of domiciliation and distribution);
 - g) costs for the Company's registration with any foreign supervisory authorities, if applicable, including fees, translation costs and fees for the foreign representative or paying agent;
 - h) expenses incurred through use of voting or creditors' rights by the Company, including fees for external advisers;
 - i) costs and fees related to any intellectual property registered in the Company's name;
 - j) all expenses arising in connection with any extraordinary measures taken by the Management

- Company, Investment Manager or Depositary for protecting the interests of the investors;
- k) if the Management Company participates in classaction suits in the interests of investors, it may charge the Company's assets for the expenses arising in connection with third parties (e.g. legal and Depositary costs). Furthermore, the Management Company may charge for all administrative costs, provided these are verifiable and disclosed, and taken into account in the disclosure of the Company's total expense ratio;
- fees, costs and expenses payable to the directors of the Company (including reasonable out-of-pocket expenses, insurance coverage and reasonable travel expenses in connection with meetings of the Board and remuneration of directors);
- 3. The Management Company may pay retrocessions in order to cover the distribution activities of the Company.
- 4. The Management Company or its agents may pay rebates directly to investors. Rebates serve to reduce the cost attributable to investors concerned.

Rebates are permitted provided that they:

- are paid out of fees of the Management Company or its agents and thus do not additionally impair the assets of the subfund:
- are granted on the basis of objective criteria;
- are granted to the same extent to all investors who meet the objective criteria equally and demand rebates.);
- increase the quality of the service for which the rebate is granted (e.g. by contributing to higher assets of the subfund that can lead to a more efficient management of the assets and a reduced liquidation probability of the subfund and / or a reduction of the fixed costs pro rate for all investors) and all investors bear their fair share of the subfund's fees and costs.

The objective criterion for granting rebates is:

• the total assets held by the investor in the share class of the subfund that qualifies for rebates;

Additional criteria may be:

- the total assets in UBS collective investment schemes held by the investor and / or
- the region where the investor is domiciled.

Upon request of the investor, the Management Company or its agents shall disclose the corresponding amount of the rebates free of charge.

For the avoidance of doubt, the Company, and all of its share classes, shall also bear all taxes which may be payable on the net assets or income and especially the "taxe d'abonnement".

For purposes of general comparability with fee rules of different fund providers that do not have a flat fee, the term "maximum management fee" is set at 80% of the flat fee

For share class "I-B", a fee is charged to cover the costs of fund administration (comprising the costs of the Company, the administrative agent and the Depositary). The costs for asset management and distribution are charged outside of the Company under a separate contract concluded directly between the investor and UBS Asset Management Switzerland AG or one of its authorised representatives.

Costs relating to the services performed for share classes "K-B" for asset management are covered by the compensation to which UBS Asset Management Switzerland AG or one of its authorised distribution partners is entitled to under a separate contract with the investor.

Costs relating to the services performed for share classes "I-X", "K-X" and "U-X" for asset management, fund administration (comprising the costs of the Company, the administrative agent and the Depositary) and distribution are covered by the compensation to which UBS Asset Management Switzerland AG is entitled to under a separate contract with the investor.

All costs that can be allocated to specific subfunds will be charged to those subfunds.

Costs that can be attributed to individual share classes will be charged to these share classes. If costs are incurred in connection with several or all subfunds/share classes, however, these costs will be charged to these subfunds/share classes in proportion to their relative net asset values.

With regard to subfunds that may invest in other UCIs or UCITS under the terms of their investment policies, fees may be incurred both at the level of the subfund as well as at the level of the relevant target fund.

The management fees (excluding performance fees) of the target fund in which the assets of the subfund are invested may amount to a maximum of 3%, taking into account any trailer fees.

Should a subfund invest in units of funds that are managed directly or by delegation by the Management Company or by another company linked to the Management Company through common management or control or through a substantial direct or indirect holding, no issue or redemption charges may be charged to the investing subfund in connection with these target fund units.

Details on the Company's ongoing charges can be found in the PRIIPs KIDs (Packaged Retail and Insurance-based Investment Products Key Information Document). The costs involved in launching new subfunds will be written off over a period of up to five years in the respective subfunds only.

Note 3 - Taxe d'abonnement

The Company is subject to the Grand Duchy of Luxembourg's "taxe d'abonnement", which is payable at the end of every quarter. This tax is calculated on the net assets of each class at the end of every quarter. The tax is levied at a rate of 0.05% of the total net assets. The rate is reduced to 0.01% in respect of classes reserved to institutional investors.

Note 4 - Distribution

The general meeting of shareholders of the respective subfunds or classes of shares shall decide, at the proposal of the Board of Directors and after closing the annual accounts per subfund, whether and to what extent distributions are to be paid out by each subfund or share class, provided that such subfund or share class gives right to distribution payments. The payment of distributions must not result in the net assets of the Company falling below the minimum amount of assets prescribed by law. If a distribution is made, payment will be effected no later than four months after the end of the financial year.

The Board of Directors is authorized to pay interim dividends and to suspend the payment of distributions.

No distributions will be made in relation to classes of shares the features of which provide for an accumulation policy.

Note 5 – Total Expense Ratio (TER)

This ratio was calculated in accordance with the Asset Management Association Switzerland (AMAS) / Swiss Funds & Asset Management Association (SFAMA) "Guidelines on the calculation and disclosure of the TER" in the current version and expresses the sum of all costs and commissions charged on an ongoing basis to the net assets (operating expenses) taken retrospectively as a percentage of the net assets.

TER for the last 12 months:

UBS (Lux) Investment SICAV	Total Expense Ratio (TER)
– China A Opportunity (USD) F-acc	1.12%
– China A Opportunity (USD) I-A1-acc	1.22%
– China A Opportunity (USD) (EUR) I-A1-acc	1.22%
– China A Opportunity (USD) (EUR) I-A3-acc	1.14%
– China A Opportunity (USD) I-A2-acc	1.17%
– China A Opportunity (USD) I-B-acc	0.18%
– China A Opportunity (USD) I-X-acc	0.02%
– China A Opportunity (USD) K-1-acc	1.56%

UBS (Lux) Investment SICAV	Total Expense Ratio (TER)
– China A Opportunity (USD) K-B-acc	0.23%
– China A Opportunity (USD) K-X-acc	0.06%
– China A Opportunity (USD) P-acc	2.06%
– China A Opportunity (USD) Q-acc	1.36%

Note 6 – Portfolio Turnover Rate (PTR)

The portfolio turnover has been calculated as follows:

(Total purchases + total sales) – (total subscriptions + total redemptions)

Average of net assets during the period under review

The portfolio turnover statistics are the following for the period under review:

UBS (Lux) Investment SICAV	Portfolio Turnover Rate (PTR)
– China A Opportunity (USD)	19.44%

Note 7 - Transaction costs

Transaction costs include brokerage fees, stamp duty, local taxes and other foreign charges if incurred during the period. Transaction costs are included in the cost of securities purchased and sold.

For the financial year ended on 31 January 2023, the fund incurred transaction costs relating to purchase or sale of investments in securities and similar transactions, as follows:

UBS (Lux) Investment SICAV	Transaction costs
– China A Opportunity (USD)	1 703 028.97 USD

Not all transaction costs are separately identifiable. For fixed income investments, forward currency contracts and other derivative contracts, transaction costs will be included in the purchase and sale price of the investment. Whilst not separately identifiable these transaction costs will be captured within the performance of each subfund.

Note 8 – Soft commission arrangements

For the financial year ended on 31 January 2023, no "soft commission arrangements" were entered into on behalf of UBS (Lux) Investment SICAV and "soft commission arrangements" amount to nil.

Note 9 – Applicable Law, Place of Performance and Authoritative Language

The Luxembourg District Court is the place of performance for all legal disputes between the shareholders, the Company and the Custodian Bank. Luxembourg law applies. However, in matters concerning the claims of investors from other countries, the Company and/or the Custodian Bank can elect to make themselves subject to the jurisdiction of the countries in which Company shares were bought and sold.

The English version of these financial statements is the authoritative version and only this version was audited by the auditor. In the case of Company shares sold to investors from the other countries in which Company shares can be bought and sold, the Company may recognize approved translations (i.e. approved by the Company) into the languages concerned as binding upon itself.

Appendix 1 – Global Exposure (unaudited)

Risk management

Risk management in accordance with the commitment approach is applied pursuant to the applicable laws and regulatory provisions.

Leverage

Leverage is defined pursuant to the applicable ESMA directives as the total of the notional values of the derivatives used by the respective subfund. According to this definition, leverage may result in artificially increased leverage amounts, as some derivatives that can be used for hedging purposes may be included in the calculation. Consequently, this information does not necessarily reflect the precise actual leverage risk that the investor is exposed to.

Subfunds	Global risk calculation method
UBS (Lux) Investment SICAV	Commitment
– China A Opportunity (USD)	approach

Appendix 2 – Securities Financing Transaction Regulation (SFTR) (unaudited)

The Fund engages in Securities Financing Transactions (hereafter "SFT") (as defined in Article 3 of Regulation (EU) 2015/2365). Securities Financing transactions include repurchase transactions, securities or commodities lending and securities or commodities borrowing, buy-sell back transactions or sell-buy back transactions and margin lending transactions through its exposure on reverse repurchase agreements during the year. In accordance with Article 13 of the Regulation, information on securities lendings are detailed below:

Data on income and expense for each type of SFT

All expenses relating to the execution of securities lending transactions and their collateralization are borne by the counterparties and the depositary.

Service providers that provide securities lending services to the Company have the right to receive a fee in line with market standards in return for their services. The amount of this fee is reviewed and adapted, where appropriate, on an annual basis. Currently, 60% of the gross revenue received in the context of securities lending transactions negotiated at arm's lengths is credited to the relevant subfund, while 40% of the gross revenue are retained as costs/fees by UBS Europe SE, Luxembourg Branch acting as securities lending agent and UBS Switzerland AG providing securities lending services. All costs/fees of running the securities lending programme are paid from the securities lending agents' portion of the gross income. This includes all direct and indirect costs/fees generated by the securities lending activities. UBS Europe SE, Luxembourg Branch and UBS Switzerland AG are part of the UBS Group.

Income-Ratio (Company)

UBS (Lux) Investment SICAV	Percentage
– China A Opportunity (USD)	0.16%

Expense-Ratio (Securities Lending Agent)

UBS (Lux) Investment SICAV	Percentage
– China A Opportunity (USD)	0.06%

Appendix 3 – Remuneration disclosure (unaudited)

The Board of Directors of UBS Fund Management (Luxembourg) S.A. (the "Management Company" or the "AIFM") has adopted a remuneration framework (the "Framework") whose objectives are on one hand; to ensure that the remuneration framework is in line with the applicable laws and regulations, and more specifically with provisions defined under:

- (i) the Luxembourg Law of 17 December 2010 on Undertakings for Collective Investment in Transferable Securities as amended from time to time (the "UCITS Law") transposing the UCITS Directive 2009/65/EC (the "UCITS Directive");
- (ii) the Alternative Investment Fund Managers Directive ("AIFMD") 2011/61/EU, transposed into the Luxembourg AIFM Law dated from 12 July 2013, as amended from time to time;
- (iii) the ESMA's guidelines on sound remuneration policies under the UCITS Directive ESMA/2016/575 and ESMA's guidelines on sound remuneration policies under the AIFMD ESMA/2016/579 both published on 14 October 2016;
- (iv) the CSSF Circular 10/437 on Guidelines concerning the remuneration policies in the financial sector issued on 1 February 2010;
- (v) the Directive 2014/65/EU on markets in financial instruments (MiFID II);
- (vi) the Commission Delegated Regulation 2017/565/EC of 25 April 2016 supplementing Directive 2014/65/EU (MiFID II Level 2);
- (vii) Regulation (EU) 2019/2088 of the European parliament and of the council of 27 November 2019 on sustainability-related disclosures in the financial services sector ("SFDR");
- (viii) the CSSF Circular 14/585, transposing the ESMA Guidelines 2013/606 on remuneration policies and practices (MiFID ESMA Guidelines).

and on the other hand, to comply with the UBS Group AG (the "UBS Group") Total Reward Principles.

The Framework is meant not to encourage excessive risk taking, to contain measures to avoid conflicts of interest, to be consistent with, and promote, sound and effective risk management, including sustainability risk where applicable, and to be consistent with the UBS Group business strategy, objectives and values.

More details about the Policy of the Management Company/the AIFM, which describes, but not limited to, how remuneration and benefits are determined, are available at https://www.ubs.com/global/en/asset-management/investment-capabilities/white-labelling- solutions/fund-management-company-services/fml-procedures.html.

The Policy is subject to an annual review by the control functions of the Management Company/the AIFM after review and update by the Human Resources department; and is approved by the Board of Directors of the Management Company/the AIFM. Last approval by the Board of Directors took place on 23 September 2022. The changes made to the Framework relate to the extension of the Management Company/the AIFM license to cover non-core services investment advice and reception and transmission of orders in relation to financial instruments.

Application of the requirements and remuneration disclosure

In accordance with the Article 151 of the UCITS Law and Article 20 of the AIFM Law, the Management Company/ the AIFM is required to disclose at least annually certain information concerning its remuneration framework and the practices for its Identified Staff.

The Management Company/the AIFM complies with the UCITS Directive/AIFMD principles in a way and to the extent that is appropriate to its size, internal organization and the nature, scope and complexity of its activities.

Considering the total size of funds under management, both UCITS and AIFs although a significant portion is not complex or risky investment, the Management Company/the AIFM judges that the proportionality principle may not be applicable at the level of the company but at the level of the Identified Staff.

Appendix 3 – Remuneration disclosure (unaudited)

By application of the proportionality principle for the Identified Staff, the following requirements on pay-out processes for Identified Staff are not applied:

- The payment of variable remuneration in instruments related mainly to the funds in relation to which they perform their activities:
- Deferral requirements;
- Retention periods;
- Incorporation of ex-post risk factors (i.e. malus or clawback arrangements).

The deferral requirements remain however applicable when the employee's total annual compensation is exceeding the threshold defined under the UBS Group Compensation Framework; the variable compensation will be treated in line with the plan rules defined under the UBS Group Compensation Framework.

Remuneration of Management Company/AIFM staff

The aggregate amounts of total remuneration, split into fixed and variable, paid by the Management Company/the AIFM to its staff and its Identified Staff during the financial year ended as at 31 December 2022 are as follows:

EUR 1 000	Fixed remuneration	Variable remuneration	Total remuneration	No of beneficiaries
All staff	10 669	1 787	12 456	100
- whereof Identified Staff	4 644	985	5 629	33
- thereof Senior Management*	2 341	714	3 055	11
- thereof Other Identified Staff	2 303	271	2 574	22

 $^{^{\}star}$ Senior Management includes the CEO, the Conducting Officers, the Head of Compliance and the Independent Director

Remuneration of delegates staff

As market or regulatory practice develops UBS Asset Management may consider it appropriate to make changes to the way in which quantitative remuneration disclosures are calculated. Where such changes are made, this may result in disclosures in relation to a fund not being comparable to the disclosures made in the prior year, or in relation to other UBS fund disclosures in that same year.

For the year ending 31 December 2022, the aggregate total remuneration paid by the delegated Investment Manager to its Identified Staff in relation to the Fund amounted to EUR 1 754 386 of which EUR 1 707 267 represented the variable remuneration (2 beneficiaries).

Appendix 4 – Sustainable Finance Disclosure Regulation (Regulation (EU) 2019/2088) (unaudited)

Article 8(1):

UBS (Lux) Investment SICAV – China A Opportunity (USD)

Consult the next pages for the periodic disclosure of the subfund referred to in Article 8, paragraphs 1, 2 and 2a, of Regulation (EU) 2019/2088 and Article 6, first paragraph, of Regulation (EU) 2020/852, and/or (if any) the subfunds referred to in Article 9, paragraphs 1 to 4a, of Regulation (EU) 2019/2088 and Article 5, first paragraph, of Regulation (EU) 2020/852.

Appendix 4 – Sustainable Finance Disclosure Regulation (Regulation (EU) 2019/2088) (unaudited)

ANNEX IV

Template periodic disclosure for the financial products referred to in Article 8, paragraphs 1, 2 and 2a, of Regulation (EU) 2019/2088 and Article 6, first paragraph, of Regulation (EU) 2020/852

Sustainable

investment means an investment in an economic activity that contributes to an environmental or social objective, provided that the investment does not significantly harm any environmental or social objective and that the investee companies follow good governance practices.

The **EU Taxonomy**

is a classification system laid down in Regulation (EU) 2020/852, establishing a list of environmentally sustainable economic activities.

That Regulation does not include a list of socially sustainable economic activities. Sustainable investments with an environmental objective might be aligned with the Taxonomy or not.

Product name: UBS (Lux) Investment SICAV – China A Opportunity (USD) **Legal entity identifier:** 549300EXNGI8H1CTTZ41

Did this financial product have a customable investment chiestive?

Environmental and/or social characteristics

Did this financial product have a sustainable investment objective?				
No No				
a sustainable investment, it had a				
under the EU Taxonomy with an environmental objective in economic activities that do not qualify				
with a social objective				
X It promoted E/S characteristics, be did not make any sustainable investments	ut			
	It promoted Environmental/ Social (E/S) characteristics and while it did not have as its objecti a sustainable investment, it had a proportion of% of sustainable investments with an environmental objective in economic activities that qualify as environmentally sustainable under the EU Taxonomy with an environmental objective in economic activities that do not qualify as environmentally sustainable under the EU Taxonomy with a social objective It promoted E/S characteristics, but did not make any sustainable			



Sustainability indicators

measure how the environmental or social characteristics promoted by the financial product are attained.

To what extent were the environmental and/or social characteristics promoted by this financial product met?

The following characteristics were promoted by the financial product:

- 1) A lower Weighted Average Carbon Intensity (WACI) than the reference benchmark or a low absolute carbon profile.
- 2) A sustainability profile that is higher than its benchmark's sustainability profile or a minimum of 51% of assets invested in companies with a sustainability profile in the top half of the benchmark.

UBS (Lux) Investment SICAV Annual report and audited financial statements as of 31 January 2023

Appendix 4 – Sustainable Finance Disclosure Regulation (Regulation (EU) 2019/2088) (unaudited)

The extent to which the environmental and/ or social characteristics promoted by this financial product is met is stated in the answer to the question "How did the sustainability indicators perform?" of this annex.

The benchmark is a broad market index which does not assess or include constituents according to environmental and/or social characteristics and therefore is not intended to be consistent with the characteristics promoted by the financial product. No ESG reference benchmark has been designated for the purpose of attaining the characteristics promoted by the financial product.

The sustainability profile of the financial product is measured by its benchmark's profile and the corresponding results are calculated at least once a year from the respective monthly profiles.

How did the sustainability indicators perform?

During the reference period, for characteristic 1:

- The Weighted Average Carbon Intensity (WACI) was lower than that of its benchmark.
 - Weighted Average Carbon Intensity (WACI) of the financial product: 204.84 tonnes of CO2 per million dollars revenues.
 - Weighted Average Carbon Intensity (WACI) of the benchmark: 268.35 tonnes of CO2 per million dollars revenues.
- No low absolute carbon profile, as a low absolute carbon profile is defined as below 100 tonnes of CO2 emissions per million US dollars of revenues.

During the reference period, for characteristic 2:

- The UBS ESG consensus score of the financial product was higher than that of its benchmark.
 - UBS consensus score of the financial product: 4.21
 - UBS consensus score of the benchmark: 3.50
- 60.86% of assets were invested in issuers with a sustainability profile in the top half of the benchmark.

... and compared to previous periods?

Not applicable. This is the first reference period.

Principal adverse What were the objectives of the sustainable investments that the financial product partially made and how did the sustainable investment contribute to such objectives? Not applicable. How did the sustainable investments that the financial product partially made

impacts are the most significant negative impacts of investment decisions on sustainability factors relating to environmental, social and employee matters, respect for human rights, anticorruption and antibribery matters.

not cause significant harm to any environmental or social sustainable investment objective?

Not applicable.

How were the indicators for adverse impacts on sustainability factors taken into account?

Not applicable.

Appendix 4 – Sustainable Finance Disclosure Regulation (Regulation (EU) 2019/2088) (unaudited)

| ---- Were sustainable investments aligned with the OECD Guidelines for Multinational Enterprises and the UN Guiding Principles on Business and Human Rights? Details:

Not applicable.

The EU Taxonomy sets out a "do not significant harm" principle by which Taxonomyaligned investments should not significantly harm EU Taxonomy objectives and is accompanied by specific Union criteria.

The "do no significant harm" principle applies only to those investments underlying the financial product that take into account the EU criteria for environmentally sustainable economic activities. The investments underlying the remaining portion of this financial product do not take into account the EU criteria for environmentally sustainable economic activities.

Any other sustainable investments must also not significantly harm any environmental or social objectives.



How did this financial product consider principal adverse impacts on sustainability factors?

Not applicable.



What were the top investments of this financial product?

Largest Investments	Sector	% Net Assets*	Country
China Merchants Bank Co Ltd	Banks & credit institutions	10.02	China
Kweichow Moutai Co Ltd	Tobacco & alcohol	9.47	China
Yunnan Baiyao Group Co Ltd	Pharmaceuticals, cosm & med prod	8.16	China
Ping An Bank Co Ltd	Banks & credit institutions	7.61	China
Ping An Insurance Group Co of China Ltd	Insurance companies	4.78	China
Midea Group Co Ltd	Electr appliances & components	4.64	China
Inner Mongolia Yili Industrial Group Co Ltd	Miscellaneous trading companies	4.25	China
Jiangsu Hengrui Pharmaceuticals Co Ltd	Pharmaceuticals, cosm & med prod	4.02	China
Gree Electric Appliances Inc of Zhuhai	Electr appliances & components	3.76	China
Hangzhou Tigermed Consulting Co Ltd	Pharmaceuticals, cosm & med prod	3.65	China
Luzhou Laojiao Co Ltd	Tobacco & alcohol	3.47	China
Angel Yeast Co Ltd	Food & soft drinks	3.31	China
WuXi AppTec Co Ltd	Biotechnology	2.90	China
NetEase Inc	Internet, software & IT serv	2.72	China
Wanhua Chemical Group Co Ltd	Chemicals	2.57	China

The list includes the investments constituting the greatest proportion of investments of the financial product during the reference period which is: 31 January 2023

^{*} Minor differences with "Statement of Investments in Securities" might occur due to rounding in production system

Appendix 4 – Sustainable Finance Disclosure Regulation (Regulation (EU) 2019/2088) (unaudited)



Asset allocation

describes the share of investments in specific assets.


Taxonomy-aligned activities are expressed as a share of:

- turnover reflecting the share of revenue from green activities of investee companies.
- capital expenditure (CapEx) showing the areen investments made by investee companies, e.g. for a transition to a green economy.
- operational expenditure (OpEx) reflecting green operational activities of investee companies.

To comply with the EU Taxonomy, the criteria for fossil gas include limitations on emissions and switching to fully renewable power or low-carbon fuels by the end of 2035. For **nuclear energy**, the criteria include comprehensive safety and waste management rules.

What was the proportion of sustainability-related investments? Not applicable.

What was the asset allocation?



- **#1 Aligned with E/S characteristics** includes the investments of the financial product used to attain the environmental or social characteristics promoted by the financial product.
- #2 Other includes the remaining investments of the financial product which are neither aligned with the environmental or social characteristics, nor are qualified as sustainable investments.

The category #1 Aligned with E/S characteristics covers:

- The sub-category #1A Sustainable covers environmentally and socially sustainable investments.
 The sub-category #1B Other E/S characteristics covers investments aligned with the environmental or social characteristics that do not qualify as sustainable investments.

In which economic sectors were the investments made?

Please refer to the section "Structure of the Securities Portfolio" of the relevant subfund of this Annual report to review the breakdown of the economic sectors where the investments were made.



To what extent were the sustainable investments with an environmental objective aligned with the EU Taxonomy?

Not applicable.

Did the financial product invest in fossil gas and/or nuclear energy related activities complying with the EU Taxonomy¹?

Yes:

In fossil gas In nuclear energy

X No

¹ Fossil gas and/or nuclear related activities will only comply with the EU Taxonomy where they contribute to limiting climate change ("climate change mitigation") and do not significantly harm any EU Taxonomy objective - see explanatory note in the left hand margin. The full criteria for fossil gas and nuclear energy economic activities that comply with the EU Taxonomy are laid down in Commission Delegated Regulation (EU) 2022/1214.

Appendix 4 – Sustainable Finance Disclosure Regulation (Regulation (EU) 2019/2088) (unaudited)


Enabling activities


directly enable other activities to make a substantial contribution to an environmental objective.

Transitional activities

are activities for which low-carbon alternatives are not yet available and among others have greenhouse gas emission levels corresponding to the best performance.

The graphs below show in green the percentage of investments that were aligned with the EU Taxonomy. As there is no appropriate methodology to determine the taxonomy-alignment of sovereign bonds*, the first graph shows the Taxonomy alignment in relation to all the investments of the financial product including sovereign bonds, while the second graph shows the Taxonomy alignment only in relation to the investments of the financial product other than sovereign bonds.





- * For the purpose of these graphs, 'sovereign bonds' consist of all sovereign exposures
 - What was the share of investments made in transitional and enabling activities?

Not applicable.

How did the percentage of investments that were aligned with the EU Taxonomy compare with previous reference periods?

Not applicable.



environmental objective that do not take into account the criteria

for environmentally sustainable economic activities under Regulation (EU) 2020/852.



What was the share of sustainable investments with an environmental objective not aligned with the EU Taxonomy?

Not applicable.



What was the share of socially sustainable investments?

Not applicable.



What investments were included under "other", what was their purpose and were there any minimum environmental or social safeguards?

Included in "#2 Other" are cash and unrated instruments for the purpose of liquidity and portfolio risk management. Unrated instruments may also include securities for which data needed for the measurement of attainment of environmental or social characteristics is not available.

Appendix 4 – Sustainable Finance Disclosure Regulation (Regulation (EU) 2019/2088) (unaudited)



What actions have been taken to meet the environmental and/or social characteristics during the reference period?

During the reference period, the environmental and/ or social characteristics were met by following the investment strategy and applying exclusion criteria as per the sales prospectus. The investment strategies and/ or exclusion criteria are monitored to ensure adherence.



How did this financial product perform compared to the reference benchmark?

No ESG reference benchmark has been designated for the purpose of determining whether the financial product is aligned with the characteristics that it promotes.

• How does the reference benchmark differ from a broad market index? Not applicable.

Reference benchmarks are indexes to measure whether the financial product attains the environmental or social characteristics that they promote. • How did this financial product perform with regard to the sustainability indicators to determine the alignment of the reference benchmark with the environmental or social characteristics promoted?

Not applicable.

- How did this financial product perform compared with the reference benchmark?
 Not applicable.
- How did this financial product perform compared with the broad market index?

Not applicable.

